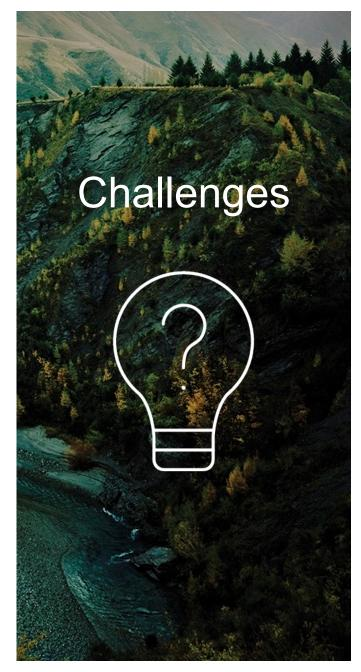




- We want to help each librarian tell their story
- Visual dashboards with reporting tools useful within and outside the library
- Show the value of the library to larger institution





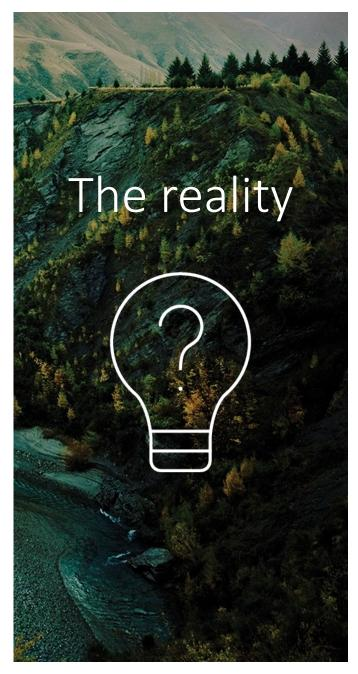
Seeing the big picture of library engagement...What stands in your way?

Siloed Platforms – data here, data there...

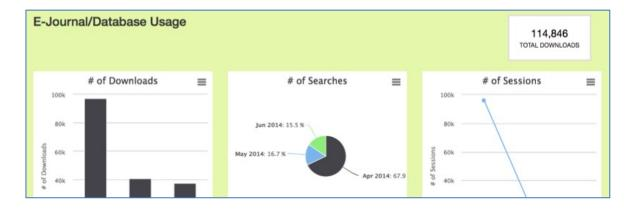
Manual Processes – Excel spreadsheets, anyone?

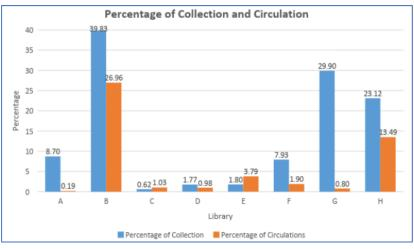
Difficult Integrations – systems beyond the library

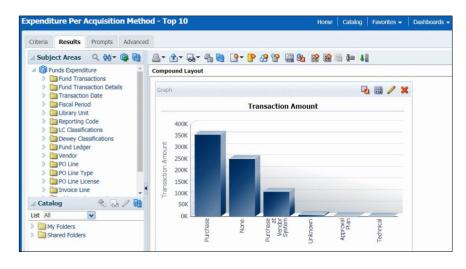
Time and Staffing – hard to normalize data



Current reporting resource usage manually populated and siloed









EBSCO's Panorama

Library-centric analytics platform

 Our Goal: Capture library engagement metrics in one place to save countless hours of time and energy for librarians

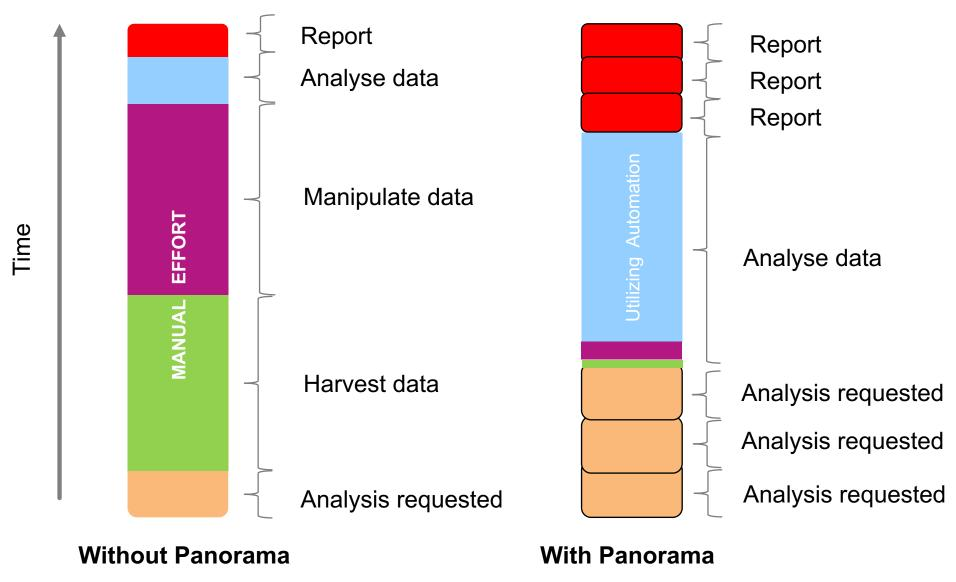
Combining data from disparate library systems to streamline reporting and uncover key insights about library engagement

- Vendor agnostic
- Dashboards are shared, customizable and configurable
- Automation of region-specific National Reporting (ACRL, IPEDs, ARL, etc.)
- Newly developed data source integrations easily redeployed for all customers

Modern analytics technologies

- AWS (Data lake), Snowflake (Data warehouse), and Tableau (Data visualization)
- Automation routines for data flows (APIs, etc.)
- Regionally deployed

Panorama saves you time, resources, and headaches



Panorama Data Sources

22 Data Sources **Available**



Finder







LibKey











9 S·F·X





































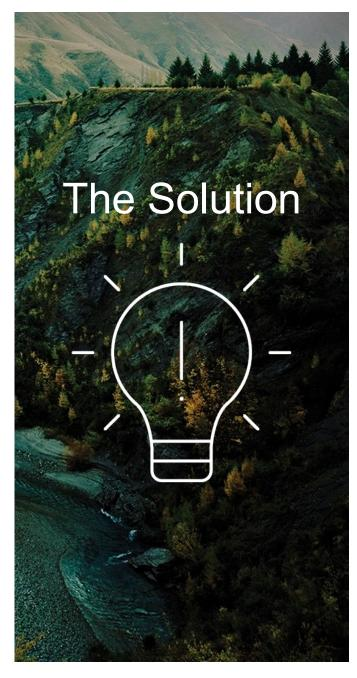













Panorama for GALILEO Libraries

- Each library will have its own Panorama Full
- Panorama instances to be installed prior to FOLIO go-live
 - Libraries can work with Alma data in the interim
 - Panorama to archive legacy Alma data following FOLIO migration
- Includes 5 data source connections to optimize ACRL/IPEDs
 - ILS, COUNTER, ILL, Reference/Instruction, Gate Counts
 - 15 total dashboards available for use



Panorama Features



A self-service platform for data discovery



Default and custom visual dashboards



Automated data connections



Customizable data sources

